

# **District Report Card 2017 - 2018**

For more detailed information, please visit <a href="https://msrc.mdek12.org">https://msrc.mdek12.org</a>.





94 PANTHER DRIVE Yazoo City, MS 39194



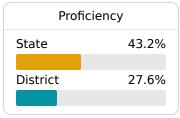
Ken Barron ken.barron@yazoo.k12.ms.us

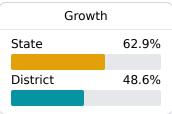
## **School Accountability Grade Components**

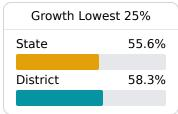
Mississippi's accountability system assigns "A" through "F" letter grades for schools and districts. Grades are based on student achievement, student growth, student participation in testing, and other academic measures.

### Math

Measurements of student performance on the statewide math assessment.

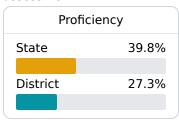


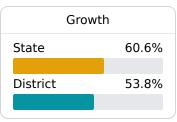


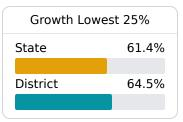


### English

Measurements of student performance on the statewide English language arts (ELA) assessment.



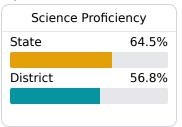


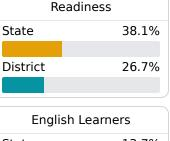


#### Other Measures

Other measurements of student performance that factor into the accountability grade.

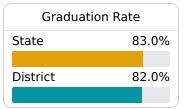
US History Proficiency					
State	53.9%				
District	53.0%				

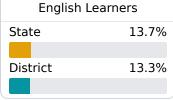




College & Career

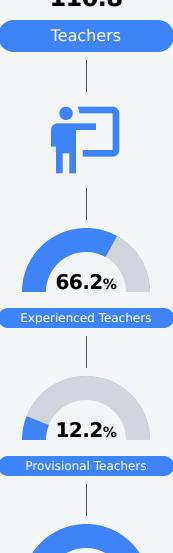
Acceleration							
State	58.2%						
District	52.9%						





### **Teacher Data**

110.8



92.8%

**In-Field Teachers** 



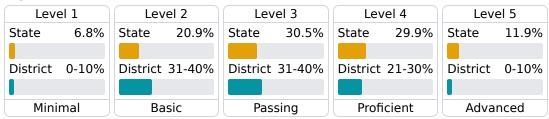
# **Yazoo County School District**

## **Detailed Assessment and Other Data**

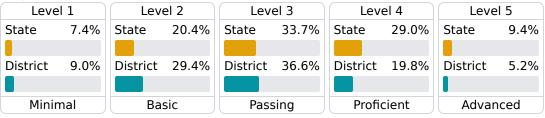
### **Student Performance**

The following information shows each level of student performance on statewide assessments.

#### Math



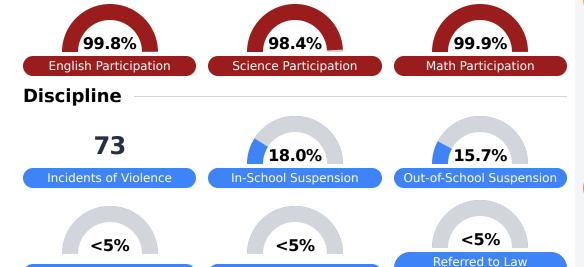
### **English**



#### **Science**

Level 1		Level 2		Level 3		Level 4	
State	13.6%	State	24.0%	State	20.7%	State	20.7%
District	16.4%	District	28.7%	District	10.4%	District	10.4%
Minimal		Basic		Proficient		Advanced	

# **Student Assessment Participation**



<sup>\*</sup> Source: 2017-2018 Civil Rights Data Collection

### **Other Data**



Chronic Absenteeism



\$10,153.52

Per-Pupil Expenditure



70.8%

Post-Secondary Enrollment



**27.1%** 

Advanced Course Participation



Enforcement \*

**Expulsions**